Quantum frequency conversion between infrared and ultraviolet

Helge Rütz,* Kai-Hong Luo, Hubertus Suche, and Christine Silberhorn Integrated Quantum Optics, Applied Physics, University of Paderborn, Warburger Str. 100, 33098 Paderborn, Germany (Dated: October 12, 2016)

We report on the implementation of quantum frequency conversion (QFC) between infrared (IR) and ultraviolet (UV) wavelengths by using single-stage upconversion in a periodically poled KTP waveguide. Due to the monolithic waveguide design, we manage to transfer a telecommunication band input photon to the wavelength of the ionic dipole transition of Yb $^+$ at 369.5 nm. The external (internal) conversion efficiency is around 5% (10%). The high energy pump used in this converter introduces a spontaneous parametric downconversion (SPDC) process, which is a cause for noise in the UV mode. Using this SPDC process, we show that the converter preserves non-classical correlations in the upconversion process, rendering this miniaturized interface a source for quantum states of light in the UV.

Quantum networks and long distance quantum communication rely on the faithful transfer and manipulation of quantum states. Because a single quantum system does not necessarily incorporate all the benefits needed, a hybrid system [1, 2] with different nodes operating at dissimilar frequencies may be used to perform each task at its optimal frequency. The process of quantum frequency conversion (QFC) [3, 4] has been established as a means to bridge the gap between differing frequencies while keeping the quantum correlations intact. On the one side of that gap, telecommunications bands in the infrared spectral region have consensually been identified as the optimal wavelengths for quantum state transfer because of low loss in optical fibers and a multitude of experimental studies have shown QFC from [4-11] and to [12–17] the telecommunications bands, c.f. Fig. 1 (a). Looking at the other side of the gap, one finds that QFC experiments have so far mainly focused on convenient laser wavelengths or transitions in the red/near-infrared spectral region. However, high fidelity photonic state manipulation strongly benefits from high energy transitions and indeed, most of the beneficial ionic transitions are situated at ultraviolet (UV) wavelengths. Most prominently, the Ytterbium- (Yb⁺) transition at 369.5 nm constitutes an almost ideal 2-level quantum system due to the Yb⁺-ion's specific electronic structure [18]. It has been shown that the $S_{1/2} \to P_{1/2}$ transition can act as a photonic interface for efficient and long lived storage of quantum bits [19], and the Yb-ion proves to be useful for quantum computing [18, 20] and fundamental studies of light-matter interactions [21]. While this ion is thus an ideal system for the manipulation of quantum states, its application for quantum networks and long distance quantum communication in a hybrid system is conditioned on the possibility to connect it to the optimal fiber transmission window (c.f. fiber attenuation in Fig. 1 (c)). This is a challenging venture and involves significant engineering efforts because of the large energy gap between in- and output, as well as the properties of nonlinear materials at UV wavelengths. In contrast to a

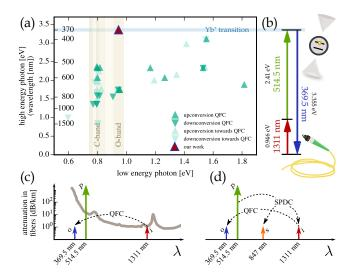


FIG. 1. Quantum frequency conversion between telecommunication band and UV. The conversion to the UV wavelength of 369.5 nm (dark edged triangle) is contrasted to state-of-theart quantum frequency conversion (dark triangle) [3–10, 12–17, 24–29] as well as important work towards QFC (light triangle) [30–49] in a plot that has the input and output photon energy on its axes (a). The concept presented on an energy (b) and wavelength (c) scale. For comparison, the attenuation in optical fibers [50], which makes direct transmission of UV light impossible, is shown (c). The concept of a cascaded SPDC/QFC process used for QFC to the UV is depicted in (d).

proposal to use a two-stage cavity system [22], we have recently demonstrated a classical upconversion process in a rubidium doped periodically poled potassium titanyl phosphate (PPKTP) waveguide [23], which provides the basis for QFC.

In this letter, we report on the QFC between infrared and UV for single photon states. More specifically we show QFC between the telecommunications O-band (around 1310 nm) and the wavelength of the Yb⁺ transition at 369.5 nm, bridging an energy gap larger than

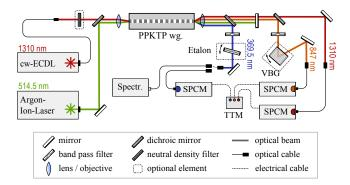


FIG. 2. Schematic of the experimental setup. Details are described in the text. The following abbreviations are used; VBG: volume bragg grating, SPCM: Single photon counting module, Spectr.: sensitive spectrometer, TTM: time tagging module. Elements surrounded by doted lines are optionally placed into the beam path.

 $2.4 \,\mathrm{eV}$ (580 THz) and directly matching the $S_{1/2} \to P_{1/2}$ dipole transition in Yb⁺. By converting single photon level light we show an external (internal) efficiency above 5% (10%). Using an intrinsic spontaneous parametric downconversion (SPDC) process, we verify the preservation of non-classicality between the in- and output mode. This SPDC process on the one hand acts as a source of noise in the conversion process, but also allows – in conjunction with the upconversion process – to produce quantum states of light in the UV, which would otherwise require a pump at even shorter wavelengths.

The concept of this QFC on an energy and a wavelength scale is depicted in Fig. 1 (b) and (c), respectively. The QFC-Hamiltonian is given by [51]

$$\hat{\mathcal{H}}_{QFC} = i\hbar\kappa A_{p}\hat{a}_{i}\hat{a}_{o}^{\dagger} + h.c.$$
 (1)

where $\hat{a}_{\{i,o\}}$ are annihilation operators for the input (i) and output (o) mode, A_p is the classically treated pump field, and κ is the coupling constant which incorporates the nonlinearity of the material as well as the transverse overlap of the light fields. In principle the QFC process is noiseless and can work with unit efficiency, a fact that can be anticipated from the beamsplitter-like form of eqn.(1). In practice however, losses and detrimental effects caused by the strong pump field limit the attainable efficiency. The noise in the converter we report on here is caused by a SPDC process as sketched in Fig. 1 (d). Here, the strong pump decays into a pair of signal (s) and idler (i) photons, where the idler mode is identical to the input mode of the QFC process according to

$$\hat{\mathcal{H}}_{SPDC} = i\hbar \gamma A_{p} \hat{a}_{s}^{\dagger} \hat{a}_{i}^{\dagger} + h.c., \qquad (2)$$

where γ is the coupling constant for the SPDC process. The produced SPDC state exhibits strong nonclassical correlations [52] and these correlations are preserved in

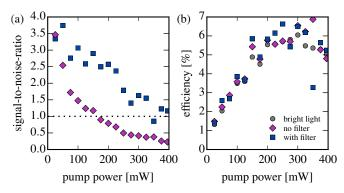


FIG. 3. Upconversion at the single photon level. Rates are measured as the number of counts within one second, averaged over 10 successive measurements. (a) Signal-to-noise ratio with and without etalon filtering (see text). (b) Conversion efficiency of bright $(22\,\mu\mathrm{W})$ and weak $(1\,\mathrm{pW})$ telecommunications band input light.

the frequency conversion process as we verify experimentally in this paper. Theoretically, the output state of the generation and successive conversion over time t can be calculated by the evolution $\hat{U} = \hat{U}_{\rm QFC}\hat{U}_{\rm SPDC}$ with $\hat{U}_{\rm QFC} = \exp\left(\mathrm{i}t\hat{\mathcal{H}}_{\rm QFC}/\hbar\right)$ and $\hat{U}_{\rm SPDC} = \exp\left(\mathrm{i}t\hat{\mathcal{H}}_{\rm SPDC}/\hbar\right)$,

$$\hat{U}|0_{\rm s}, 0_{\rm i}, 0_{\rm o}\rangle \sim \gamma A_{\rm p} t |1_{\rm s}, 1_{\rm i}, 0_{\rm o}\rangle + \gamma \kappa A_{\rm p}^2 t^2 |1_{\rm s}, 0_{\rm i}, 1_{\rm o}\rangle,$$
 (3)

showing quantum correlations between a signal and an output mode in quadratic dependence on the pump field.

The implementation of QFC between the IR and the UV is based on a type-0 sum frequency generation (SFG) process with a strong pump at 514.5 nm in a PPKTP waveguide (AdvR Inc.). The waveguide has a length of $L=9.6\,\mathrm{mm}$ and the nominal poling period is $\Lambda=2.535\,\mu\mathrm{m}$.

The experimental setup to study this QFC is shown The waveguide chip is pumped with a continuous-wave argon ion laser in single longitudinal and spatial mode operation, while the IR input beam is produced by a tunable external cavity diode laser. Both beams are overlapped on a dichroic mirror and then launched into the waveguide, where care must be taken to excite the fundamental mode. The sample is stabilized with an accuracy of $\pm 4\,\mathrm{mK}$ around room temperature to obtain quasi-phase-matching (QPM) such that the SFG $(1311 \, \mathrm{nm} + 514.5 \, \mathrm{nm} \rightarrow 369.5 \, \mathrm{nm})$ takes place inside the waveguide. The exact QPM wavelength is tunable by temperature, as well as pump power, as discussed in our classical characterization [23]. Behind the waveguide, we use a dichroic mirror to separate the UV light from the pump and input light, then several successive dielectric filters (with a bandwidth of $\sim 6 \, \mathrm{nm}$ and a cumulative optical density above 22 at the pump wavelength) centered at 370 nm to filter out the remaining pump light.

First, we investigate the conversion efficiency on the single photon level and apply narrow filtering to reduce noise contributions. To this end, the generated UV light is coupled to a a blue enhanced single photon counting module (SPCM) with a dark count rate of 13 Hz. As input we use CW light with a photon flux of $I = 6 \,\mathrm{MHz}$ $(\sim 1 \,\mathrm{pW})$, which is compatible to state-of-the-art single photon sources [53, 54]. For evaluating the signalto-noise ratio (SNR), (S+N)/N, we record the output count rate S as the number of counts within one second, averaged over 10 successive measurements, as well as the noise rate N, i.e. the rate without any input. In order to increase the SNR, narrow filtering is applied, i.e. we insert a homemade etalon with a free spectral range of $340\,\mathrm{GHz}$ ($\sim 150\,\mathrm{pm}$ at $370\,\mathrm{nm}$ wavelength) and a nominal bandwidth of 5.5 GHz (2.5 pm) into the beam path. In Fig. 3 (a) we plot the measured SNR as a function of the pump power for the etalon filtered (non-filtered) case as squares (diamonds) and find an SNR above 2 at pump powers up to 200 mW when using narrow filtering.

We define the external conversion efficiency $\eta_{\rm ext}$ as the number of converted photons exiting the nonlinear crystal $\langle n \rangle_{\rm out}$ divided by the number of input photons in front of it $\langle n \rangle_{\rm in}$, $\eta_{\rm ext} = \langle n \rangle_{\rm out} / \langle n \rangle_{\rm in} = (S-N)/(I \cdot \eta_{\rm loss})$, where $\eta_{\rm loss}$ accounts for optical losses outside the waveguide chip ($\sim 22\%$), fiber coupling ($\sim 69\%$), the detection efficiency ($\sim 14\%$) and, where appropriate, for the etalon transmission ($\sim 50\%$). Fig. 3 (b) shows the pump power dependent conversion efficiencies at the single photon level in the filtered (squares) and unfiltered (diamonds) case. The external conversion efficiency is $\eta_{\rm ext} = 5.5\%$ at 200 mW pump power; in this case an SNR above 2 is achieved at the detector. Considering the mode matching into the waveguide based on transmission measurements [23], we estimate an internal conversion efficiency of $\eta_{\rm int}\,=\,10.5\,\%.$ For both, the filtered and unfiltered case, the same conversion efficiency is obtained within the range of experimental repeatability. This is in good agreement to measurements using bright input light around $20 \,\mu\mathrm{W}$ [23] as an input (circles in Fig. 3 (b)) showing faithful upconversion over 7 orders of magnitude of input signal. While higher efficiencies can be observed at higher pump powers, using the converter at a pump power of 200 mW seems to be a good compromise between optimal conversion efficiency and acceptable SNR. This is especially appropriate since the conversion efficiency saturates at elevated pump powers, which we attribute to a pump power dependent UV absorption. Using a pulsed pump may significantly reduce this saturation effect, such that an internal efficiency up to 30 % could potentially be reached for the same pump peak power levels [23]. Note that due to the symmetry of the QFC-Hamiltonian, the inverse process of downconverting a UV photon to the telecommunication band in the same device can be expected to work with a similar internal efficiency – with the external efficiency solemnly

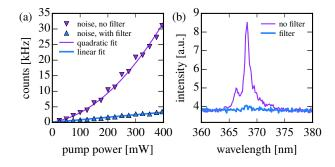


FIG. 4. Noise in single photon level upconversion. (a) Count rates at the wavelength of the upconverted light around 370 nm without input. (b) Spectrally resolved output noise with and without narrow etalon filtering.

limited by the technicality of diffraction limited modematching to the UV waveguide mode.

We now consider the noise background stemming from SPDC in more detail. While in principle, noise in QFC can also be caused by spontaneous Raman scattering (SRS) of the strong pump [55] it is not to be expected in our process as the pump is spectrally well separated from the output $(> 0.9 \,\mathrm{eV})$. In our QFC the noise is mainly due to a cascaded SPDC/SFG process, as sketched in Fig. 1 (d). In the first stage of this cascaded process, pump photons non-degenerately decay into two daughter photons, one of which, idler (i), is at the wavelength band of the input light around 1311 nm, the other, signal (s), keeps energy conservation. Subsequently, due to the QPM of the our SFG process, the photon produced at the input wavelength is converted to the UV output (o) and appears as noise inside the detection band. As each of those processes is operated at low efficiency, they show a linear behavior as a function of the pump power. The cascaded process therefore evolves quadratically with pump power, see eqn. (3). Such a process can always happen if the pump for the QFC process is located at a wavelength shorter than the input wavelength [55, 56].

The count rates without input in the filtered (unfiltered) case are shown in Fig. 4 (a) as upward (downward) triangles. In the unfiltered case the count rate shows a quadratic dependence on the pump power, which is in agreement with other reported converters in the visible range [56] and can be anticipated from eqn. (3). The count rate with narrow filtering is significantly reduced and appears linear as a function of pump power. The output from the waveguide is then coupled to a spectrometer system with a resolution of about 0.15 nm. Fig. 4 (b) shows the spectrum when only pump light is coupled to the waveguide. When no etalon is used, it shows a pronounced broadband peak and its shape resembles the phasematching curve of the SFG process [23]. Using the etalon almost completely eliminates the peak. The re-

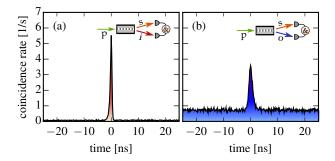


FIG. 5. Coincidence measurements. (a) Coincidence measurement between signal around 847 nm and infrared. A pump power of $400\,\mu\mathrm{W}$, time binning of 165 ps and total measurement time of 230 s are used. (b) Coincidence measurement between signal around 847 nm and UV output. A pump power of 200 mW and total measurement time of 136 s are used.

maining noise is thus very broadband and could be easily filtered out using etalon cascades. It should also be mentioned that in the envisioned usage case the atomic transition of the ion can itself act as a narrow filter to increase the SNR, i.e. within its 20 MHz bandwidth a noise count rate of only 1.3 Hz would be expected.

Finally, we measure coincidence events between the wavelengths in question, thereby showing the parametric nature of the noise and the preservation of quantum features in the frequency conversion process. By evaluating the cross-correlation between the mode at signal and idler, as well as between signal and the converted UV mode we show the non-classicality of the state and its preservation during frequency conversion. We pump the waveguide at $\sim 400 \,\mu\text{W}$ pump power and separate the near infrared from the telecommunications O-band light. The latter is coupled to a free-running SPCM. The light around 850 nm is filtered using a bandpass filter (FWHM $\sim 4 \,\mathrm{nm}$) and launched to another SPCM. Detector events are recorded by means of a time tagging module. A histogram of the time difference τ between events in both channels is plotted in Fig. 5 (a). A singular peak in the coincidence rate is observed, stemming from correlated SPDC photons in the two modes.

The cross-correlation function $g_{\mathrm{s,i}}^{(2)}$ is given by $g_{\mathrm{s,i}}^{(2)} = p_{\mathrm{s,i}}/(p_{\mathrm{s}}p_{\mathrm{i}})$, where $p_{\mathrm{s,i}}$ is the probability for a coincidence event and p_{s} and p_{i} are the probabilities of detecting a photon in either mode [57]. In practice, this ratio is calculated by $g_{\mathrm{s,i}}^{(2)} = r_{\mathrm{s,i}}(\tau=0)/r_{\mathrm{s,i}}(\tau\neq0)$, dividing the coincidence rate at the peak's position $r_{\mathrm{s,i}}(\tau=0)$ by the coincidence rate outside the coincidence window $r_{\mathrm{s,i}}(\tau\neq0)$. The Cauchy-Schwarz inequality $g_{\mathrm{s,i}}^{(2)} \leq \sqrt{g_{\mathrm{s}}^{(2)}(0) \cdot g_{\mathrm{i}}^{(2)}(0)}$ [58], with $g_{\mathrm{s}}^{(2)}(0)$ and $g_{\mathrm{i}}^{(2)}(0)$ being the auto-correlation function of the two fields at zero time delay, serves as a criterion for classicality. The perfect thermal state would show an auto-correlation of 2, imperfections and noise

only lowering this value towards 1, limiting $g_{\rm s,i}^{(2)} \leq 2$ for classical states. Here, we obtain $g_{\rm s,i}^{(2)} = 78\pm20$, indicating the expected non-classicality of the SPDC state.

To measure the cross-correlation function $g_{s,o}^{(2)}$ between the signal and the output state we increase the pump power to 200 mW, high enough for efficient conversion. In the UV beam path we use the 6 nm filters, but no etalon and couple the light to the SPCM. In the red beam path we install a volume bragg grating (FWHM $\sim 1 \text{ nm}$). This is necessary because the high pump power reduces the value of the cross-correlation function as more luminescence noise couples to the modes. Still, a clear peak is observed in the coincidence rates between signal and output modes, which is shown in Fig. 5 (b). The crosscorrelation is $g_{\rm s,o}^{(2)}=4.9\pm0.5\nleq2$, violating the Cauchy-Schwarz classicality criterion by more than 5 standard deviations. Note that we would expect an even higher violation using external SPDC photons from a narrowband source [59] due to the possibility of improved filtering of the near-infrared photons. The preservation of correlations together with the SNR above 2 make this device directly deployable for time-bin qubit conversion [4, 12], while polarization qubits would require an appropriate multiplexing scheme (e.g. Sagnac-loop).

In conclusion, we have implemented QFC between IR and UV wavelengths based on SFG in a PPKTP waveguide. Using a fixed single-mode pump at 514.5nm, the device allows to interface the telecommunication band at 1311 nm to the Yb⁺ transition at 369.5 nm with an external (internal) efficiency of $\eta_{\rm ext} = 5.5 \%$ $(\eta_{\rm int} = 10.5 \%)$. The device retains its conversion properties on the single-photon-level and is quantum state preserving, which is shown by converting an intrinsic SPDC state. This intrinsic SPDC process is the main noise contribution for the conversion. However, strong filtering can notably limit its influence and an even higher noise suppression can be expected when using the ionic transition itself as a filter. The results shown in this letter pave the way towards a whole range of new applications with the two most prominent ones being that our device constitutes a monolithic source for quantum states of light at UV wavelengths, which may be further improved by specifically tailoring the SPDC process, and that operating the device in the reverse direction, i.e. downconverting light from 369.5 nm to the telecommunications O-band, does not pose a fundamental problem. We therefore expect our device to be highly useful for quantum information tasks involving direct access to trapped ion systems in the ultraviolet spectral region.

Acknowledgements We thank Stephan Krapick and Viktor Quiring for help in designing and producing the filtering etalon used in this work and Harald Herrmann for helpful discussions. We acknowledge financial sup-

port provided by the Bundesministerium für Forschung und Bildung within the QuOReP and Q.com-Q framework.

- * helge.ruetz@uni-paderborn.de
- [1] H. J. Kimble, Nature **453**, 1023 (2008).
- [2] M. Schleier-Smith, Phys. Rev. Lett. 117, 100001 (2016).
- [3] J. Huang and P. Kumar, Phys. Rev. Lett. 68, 2153 (1992).
- [4] S. Tanzilli, W. Tittel, M. Halder, O. Alibart, P. Baldi, N. Gisin, and H. Zbinden, Nature 437, 116 (2005).
- [5] T. Honjo, H. Takesue, H. Kamada, Y. Nishida, O. Tadanaga, M. Asobe, and K. Inoue, Opt. Express 15, 13957 (2007).
- [6] M. T. Rakher, L. Ma, O. Slattery, X. Tang, and K. Srinivasan, Nature Photonics 4, 786 (2010).
- [7] M. T. Rakher, L. Ma, M. Davanço, O. Slattery, X. Tang, and K. Srinivasan, Phys. Rev. Lett. 107, 083602 (2011).
- [8] C. E. Vollmer, C. Baune, A. Samblowski, T. Eberle, V. Händchen, J. Fiurášek, and R. Schnabel, Phys. Rev. Lett. 112, 073602 (2014).
- [9] W. Liu, N. Wang, Z. Li, and Y. Li, Applied Physics Letters 107, 231109 (2015).
- [10] Z.-Y. Zhou, Y. Li, D.-S. Ding, W. Zhang, S. Shi, B.-S. Shi, and G.-C. Guo, Light Sci. Appl. 5, e16019 (2016).
- [11] C. Baune, J. Gniesmer, S. Kocsis, C. E. Vollmer, P. Zell, J. Fiurášek, and R. Schnabel, Phys. Rev. A 93, 010302 (2016).
- [12] R. Ikuta, Y. Kusaka, T. Kitano, H. Kato, T. Yamamoto, M. Koashi, and N. Imoto, Nature Communications 2, 1544 (2011).
- [13] S. Zaske, A. Lenhard, C. A. Keßler, J. Kettler, C. Hepp, C. Arend, R. Albrecht, W.-M. Schulz, M. Jetter, P. Michler, and C. Becher, Phys. Rev. Lett. 109, 147404 (2012).
- [14] K. De Greve, L. Yu, P. L. McMahon, J. S. Pelc, C. M. Natarajan, N. Y. Kim, E. Abe, S. Maier, C. Schneider, M. Kamp, S. Höfling, R. H. Hadfield, A. Forchel, M. M. Fejer, and Y. Yamamoto, Nature 491, 421 (2012).
- [15] J. S. Pelc, L. Yu, K. D. Greve, P. L. McMahon, C. M. Natarajan, V. Esfandyarpour, S. Maier, C. Schneider, M. Kamp, S. Höfling, R. H. Hadfield, A. Forchel, Y. Yamamoto, and M. M. Fejer, Opt. Express 20, 27510 (2012).
- [16] B. Albrecht, P. Farrera, X. Fernandez-Gonzalvo, M. Cristiani, and H. de Riedmatten, Nature Communications 5, 3376 (2014).
- [17] L. Yu, C. M. Natarajan, T. Horikiri, C. Langrock, J. S. Pelc, M. G. Tanner, E. Abe, S. Maier, C. Schneider, S. Hfling, M. Kamp, R. H. Hadfield, M. M. Fejer, and Y. Yamamoto, Nature Communications 6, 8955 (2015).
- [18] S. Olmschenk, D. Hayes, D. N. Matsukevich, P. Maunz, D. L. Moehring, and C. Monroe, International Journal Of Quantum Information 08, 337 (2010).
- [19] S. Olmschenk, K. C. Younge, D. L. Moehring, D. N. Matsukevich, P. Maunz, and C. Monroe, Phys. Rev. A 76, 052314 (2007).
- [20] T. Hannemann, D. Reiss, C. Balzer, W. Neuhauser, P. E. Toschek, and C. Wunderlich, Phys. Rev. A 65, 050303 (2002).
- [21] R. Maiwald, A. Golla, M. Fischer, M. Bader, S. Heugel,

- B. Chalopin, M. Sondermann, and G. Leuchs, Phys. Rev. A **86**, 043431 (2012).
- [22] R. Clark, T. Kim, and J. Kim, in 2011 IEEE Photonics Society Summer Topical Meeting Series (IEEE, 2011).
- [23] H. Rütz, K.-H. Luo, H. Suche, and C. Silberhorn, Applied Physics B 122, 1 (2016).
- [24] S. Ates, I. Agha, A. Gulinatti, I. Rech, M. T. Rakher, A. Badolato, and K. Srinivasan, Phys. Rev. Lett. 109, 147405 (2012).
- [25] D. Kong, Z. Li, S. Wang, X. Wang, and Y. Li, Opt. Express 22, 24192 (2014).
- [26] S. Ramelow, A. Fedrizzi, A. Poppe, N. K. Langford, and A. Zeilinger, Phys. Rev. A 85, 013845 (2012).
- [27] H. J. McGuinness, M. G. Raymer, C. J. McKinstrie, and S. Radic, Phys. Rev. Lett. 105, 093604 (2010).
- [28] J. M. Donohue, J. Lavoie, and K. J. Resch, Phys. Rev. Lett. 113, 163602 (2014).
- [29] A. G. Radnaev, Y. O. Dudin, R. Zhao, H. H. Jen, S. D. Jenkins, A. Kuzmich, and T. A. B. Kennedy, Nature Physics 6, 894 (2010).
- [30] A. P. Vandevender and P. G. Kwiat, Journal of Modern Optics 51, 1433 (2004).
- [31] M. A. Albota and F. N. C. Wong, Opt. Lett. 29, 1449 (2004).
- [32] R. T. Thew, S. Tanzilli, L. Krainer, S. C. Zeller, A. Rochas, I. Rech, S. Cova, H. Zbinden, and N. Gisin, New Journal of Physics 8, 32 (2006).
- [33] C. Langrock, E. Diamanti, R. V. Roussev, Y. Yamamoto, M. M. Fejer, and H. Takesue, Opt. Lett. 30, 1725 (2005).
- [34] P. S. Kuo, J. S. Pelc, O. Slattery, Y.-S. Kim, M. M. Fejer, and X. Tang, Opt. Lett. 38, 1310 (2013).
- [35] J. T. Hill, A. H. Safavi-Naeini, J. Chan, and O. Painter, Nature Communications 107, 83602 (2011).
- [36] A. C. Turner-Foster, M. A. Foster, R. Salem, A. L. Gaeta, and M. Lipson, Opt. Express 18, 1904 (2010).
- [37] R. V. Roussev, C. Langrock, J. R. Kurz, and M. M. Fejer, Opt. Lett. 29, 1518 (2004).
- [38] A. S. Clark, S. Shahnia, M. J. Collins, C. Xiong, and B. J. Eggleton, Opt. Lett. 38, 947 (2013).
- [39] H. Takesue, Phys. Rev. A 82, 013833 (2010).
- [40] J. S. Pelc, L. Ma, C. R. Phillips, Q. Zhang, C. Langrock, O. Slattery, X. Tang, and M. M. Fejer, Opt. Express 19, 21445 (2011).
- [41] N. Curtz, R. Thew, C. Simon, N. Gisin, and H. Zbinden, Opt. Express 18, 22099 (2010).
- [42] B. Brecht, A. Eckstein, R. Ricken, V. Quiring, H. Suche, L. Sansoni, and C. Silberhorn, Phys. Rev. A 90, 030302 (2014).
- [43] F. Steinlechner, N. Hermosa, V. Pruneri, and J. P. Torres, Scientific Reports 6, 21390 (2016).
- [44] X. Gu, K. Huang, H. Pan, E. Wu, and H. Zeng, Opt. Express 20, 2399 (2012).
- [45] G. Giorgi, P. Mataloni, and F. De Martini, Phys. Rev. Lett. 90, 027902 (2003).
- [46] Y. Ding and Z. Y. Ou, Opt. Lett. 35, 2591 (2010).
- [47] S. Zaske, A. Lenhard, and C. Becher, Opt. Express 19, 12825 (2011).
- [48] R. Ikuta, T. Kobayashi, S. Yasui, S. Miki, T. Yamashita, H. Terai, M. Fujiwara, T. Yamamoto, M. Koashi, M. Sasaki, Z. Wang, and N. Imoto, Opt. Express 22, 11205 (2014).
- [49] Y.-H. Cheng, T. Thomay, G. S. Solomon, A. L. Migdall, and S. V. Polyakov, Opt. Express 23, 18671 (2015).
- [50] A. Langner, G. Schötz, and J. Vydra, Photonik interna-

- tional 1, 10 (2007).
- [51] P. Kumar, Opt. Lett. **15**, 1476 (1990).
- [52] C. Gerry and P. Knight, *Introductory Quantum Optics* (Cambridge University Press, 2004).
- [53] S. Strauf, N. G. Stoltz, M. T. Rakher, L. A. Coldren, P. M. Petroff, and D. Bouwmeester, Nature Photonics 1, 704 (2007).
- [54] E. Pomarico, B. Sanguinetti, T. Guerreiro, R. Thew, and H. Zbinden, Opt. Express **20**, 23846 (2012).
- [55] J. S. Pelc, C. Langrock, Q. Zhang, and M. M. Fejer,

- Opt. Lett. 35, 2804 (2010).
- [56] N. Maring, K. Kutluer, J. Cohen, M. Cristiani, M. Mazzera, P. M. Ledingham, and H. de Riedmatten, New Journal of Physics 16, 113021 (2014).
- [57] J. F. Clauser, Phys. Rev. D 9, 853 (1974).
- [58] M. D. Reid and D. F. Walls, Phys. Rev. A 34, 1260 (1986).
- [59] K.-H. Luo, H. Herrmann, S. Krapick, B. Brecht, R. Ricken, V. Quiring, H. Suche, W. Sohler, and C. Silberhorn, New Journal of Physics 17, 073039 (2015).